

Quantum® Rehab

401 York Ave., Duryea, PA 18642

Phone: 866-800-2002 | Fax: 866-707-3422 | Email: quantumorders@pridemobility.com

Q6 Edge® HD Order Form with TRU-Balance® 3 Positioning - Group 3, ODJFS Only

Account Number:	Date:	3 Q\/	TUNE OF THE PROPERTY OF THE PR	
Provider Name:	POWER POSITIONING SYS	TEMS powe		
Contact:				
Phone:	Fax:			BALANCE ³
Email: New Posmoning Systems	power chairs			POSITIONING SYSTEMS
PO Number:				
Marked for:				
Ship to Address:			C	1
City:	State: Zip:	•		

INTRODUCTION

This form is interactive when viewed as a PDF in most software. Complete the form by placing checks in the desired boxes and provide information in the interactive fields. Buttons shown at the bottom of the form may be utilized to print or submit the order form through a desktop email application. To email via a web-based application, please 'Save As' and attach the PDF to your email.

This order form contains a large variety of options to fulfill various patient needs. Descriptions and section notes, such as optional or required, are included to help you complete your order. Selections with HCPCS codes may have a part number noted with the selection. Other part numbers can be found on the quote acknowledgment after this order form is submitted. Please contact Quantum Sales at 866-800-2002 if assistance is needed. Send the completed order form by fax (866-707-3422) or email (quantumorders@pridemobility.com). Incomplete forms may delay the quote or order. Customer service will contact you if the order is incomplete or if there are compatibility issues.

If special order requests are needed, be sure that the Patient Information section is completed or include a completed physical assessment form with this order form.

HCPCS codes provided should not be considered as legal advice and do not guarantee reimbursement. DME providers are responsible for determining appropriate billing codes when submitting for insurance reimbursement. All prices are MSRP. Prices, specifications, part numbers, and availability are subject to change without notice. Prices and part numbers as shown are only available when configured as a complete power chair. Please contact technical service for accurate parts ordering.

Thank you for choosing Quantum!

PATIEN	T INFORMATIO	N		
Weight:	Height:	A. Shoulder Width:	D. Max Sitting Height:	G. Thigh Depth:
A -B-		B. Chest Width:	E. Shoulder Height: F. Axilla Height:	
() () () () () () () () () () () () () (
H				

BASE MODEL

REQUIRED. Select a power base. 450 lb. weight capacity with standard 4.7 mph programmable motors, 8 amp off board charger, and unoccupied transit loops. Dimensions of base without legrests: 26"Wx36.75"L.

Quantum Q6 Edge HD 3HD-SS......\$8,595 Part: Q6 EDGEHD 3HD-SS Mfg Sugg HCPCS: K0850/K0014

Solid seat pan standard with no power option.

Quantum Q6 Edge HD 3MPHD-SS\$8,595 Part: Q6 EDGEHD 3MPHD-SS Mfg Sugg HCPCS: K0862/K0014 Multiple power option.

Quantum Q6 Edge HD 3SPHD-SS......\$8,595 Part: Q6 EDGEHD 3SPHD-SS Mfg Sugg HCPCS: K0858/K0014 Single power option.

BASE COLOR

REQUIRED. Select one shroud color. Colors shown here may differ from actual product depending on monitor/printer calibration used.



























BASE MOUNTED FOOT PLATFORM

REQUIRED. Select a foot platform option. May interfere with seat mounted legrests. Not available with center mount foot platforms.

Base Mounted Foot Platform Standard 9.45"W x 10"D platform.

Omit base mounted foot platform No Charge

Base Mounted, Bell Shaped Foot Platform No Charge 10.12"W tapering out to 14"W x 13.06"D platform.

DRIVE WHEELS

REQUIRED. Select a type of drive wheels. Knobby tires increase overall base width by 1.5".

3" x 14" Flat Free Tires Standard 4"W Flat Free, Knobby, Extended Traction Tires \$551

3" x 14" Pneumatic Tires No Charge

Traction Tires

Rim Color

Rim colors other than the standard are available through a special order and extended lead time.

Standard Rims Standard

Non-matching Rims......\$50

Select color below

Red Corvette Back in Black Lime Light Midnight Blue Yellow Blaze Pretty in Pink

Electric Blue White Satin Deep Purple **Grey Street Orange Crush**

BASE LIGHTING PACKAGES

Optional. Select one type of optional lighting packages below. Lighting is not available with Single Actuator Control through Toggle Box.

Switch Fender Lights \$250

Fender lights that operate only by pressing included single switch button.

Automatic Fender Lights...... \$275

Fender lights that power on when the controller is activated and can be operated by the included single switch



ELECTRONICS

REQUIRED. Select a type of drive control from the following sections. The No Joystick option is used to omit the joystick and utilize another control, such as a specialty control at the end of this form or found on the Alternative Controls and Electronics Order Forms.

Non-Expandable Controls

Select a joystick below or omit selection if another controller type is desired. Non-expandable does not allow supplementary drive controllers.

NE 4-Key Joystick Standard Available with Static Seat or Tilt Only through Toggle.

NE+ 6-Key Joystick (1 Actuator)...... No ChargeControl of one actuator through Joystick on single power base model (3SPHD-SS) only.

No Joystick, Setup for NE+ Joystick... No Charge



Expandable Controls – Quantum Intelligent Systems™

Select expandable controls or omit selection if another controller type is desired. Expandable controls allow multiple or specialized controllers. This sections allows a selection of common configurations.

Q-Logic 2 Required Components

Q-Logic 2 expandable controls require the controller module and expandable harness below. If a Q-Logic joystick or specialty control is selected later in this form, Customer Service will quote the order with these items.

Q-Logic 2 EX Controller Module \$695	Q-Logic 2 Expandable Controller \$425
HCPCS: E2377	Harness



Q-Logic 2 Joystick

No Joystick, Setup for Q-Logic

Up to 3 drive profiles and 1 seating profile when used alone. Use in conjunction with Enhanced Display for up to 5 profiles and auxiliary functions such as Bluetooth Mouse and IR. Includes charger port mounting bracket and multiplier box harness.



Q-Logic 2 Joystick Shroud

REQUIRED with Q-Logic 2 EX Joystick selection above. Reference colors shown on page 2.

Black, Soft Touch Standard	Match Joystick Shroud to Base Color\$50		
Non-matching Joystick Shroud\$50			

Select color below

Red Corvette White Satin Lime Light Midnight Blue Electric Blue Pretty in Pink Grey Street Orange Crush Back in Black Deep Purple Silver Bullet Yellow Blaze



JOYSTICK HANDLES

Optional. The NE Plus and Q-Logic 2 EX Joysticks are standard with a carrot handle (See A in image). The optional handle will be mounted to the joystick and the standard handle will be shipped with the unit.

Mushroom Handle (B) Part: ACCASMB1860	\$71 HCPCS: E2323
Chin Cup (C) Part: ACCASMB1861	### ##################################
T-Bar (D)	\$107
Part: ACCASMB1858	HCPCS: E2323
Medium Ball Handle (E)	\$50
Part: ACCASMB1859	HCPCS: E2323

unit.	
Soft Ball Handle (F) Part: ACCASMB1856	
Extended I-Handle (G) Part: ACCASMB1857	
Bodypoint 3" Goal Post Handle Part: PLSKNCP1057	
Bodypoint 4" Goal Post Handle Part: PLSKNCP1058	\$ 69 HCPCS: E2323



JOYSTICK MOUNTING BRACKETS

REQUIRED. Select a mount to be used with a joystick selected in previous section.

Omit Joystick Mounting Bracket or See Positioning Positioning Components Page or Order Form

Fixed, Inline Joystick Bracket

Fixed, Inline, Left Side Mount Standard

Fixed, Inline, Right Side Mount Standard

Swing-Away (Retractable) Bracket

Allows the joystick to retract to the side of the armrest while maintaining the same joystick orientation. "Inline bracket" is used with TRU-Balance 3 arms when the joystick is inline with armpad. "Inline bracket" will be offset 1" when used with tube style arms. Select "Offset Bracket" to have the joystick inline with armpad on tube style armrests.

Swing-away, Inline, Left Side Mount...... \$245 NE/NE+ Part: ACC142526 HCPCS: E1028

Q-Logic: ACC142524

Swing-away, Inline, Right Side Mount \$245 NE/NE+ Part: ACC142527 HCPCS: E1028

Q-Logic: ACC142525

Swing-away, 1" Offset, Left Side Mount \$245 NE/NE+ Part: ACC142747 HCPCS: F1028

Q-Logic: ACC142742

Swing-away, 1" Offset, Right Side Mount.... \$245 NE/NE+ Part: ACC142748 HCPCS: E1028

Q-Logic: ACC142743



Swing Away Joystick

|Retract4 Swing-Away Arm Kit

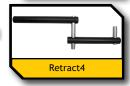
Full 180° of movement that translates into multi-position use, straight, right offset, left offset, or fold away. Joystick orientation varies as bracket is adjusted.

Retract4, Left Side Mount \$250 NE/NE+ Part: MEC138876 HCPCS: E1028

Q-Logic: MEC138860

Retract4, Right Side Mount...... \$250 NE/NE+ Part: MEC138876 HCPCS: E1028

Q-Logic: MEC138860



Multi-Axis

Allows height adjustment of joystick.

Multi-axis, Left Side Mount.....\$100 NE/NE+ Part: ACC142528 HCPCS: E1028

Q-Logic: ACC131216

Multi-axis, Right Side Mount\$100 NE/NE+ Part: ACC142528 HCPCS: E1028

Q-Logic: ACC131216



Stealth Swing Away/Flip Down Bracket

Allows the joystick to pivot to side of armrest, or flip-down if bracket is adjusted.

Stealth Swing-Away/Flip Down Bracket \$275 Left Side Mount

Stand Alone Part: ST-TWBM480CJ-Q HCPCS: E1028 Q-Logic Part: ST-TWBM480QL-Q HCPCS: E1028 Stealth Swing-Away/Flip Down Bracket \$275 Right Side Mount

Stand Alone Part: ST-TWBM480CJ-Q HCPCS: E1028 HCPCS: E1028 Q-Logic Part: ST-TWBM480QL-Q



ELECTRONICS ACCESSORIES

USB Mobile Device Charger......\$175

Can charge 1 device. A multiplier harness is required and must be added when a Static Seat or Power Tilt Only seating system is chosen. The selection of more than 3 modules requires an additional multiplier.

Multiplier Harness\$221.21

Q-Logic EX/NE Programmer \$545

Q-Logic PC Programming Disk with Cable ... \$750



TRU-BALANCE® 3 SEATING - OUANTUM INTELLIGENT SYSTEMS™

REQUIRED. Select one seating system. Be sure to complete the Seat Dimension, Seat to Floor, and back selections.

TRU-Balance® 3 Configuration

TRU-Balance 3 Static Seat\$2,295

20° of limited recline adjustment (-5/ +15) via gas strut within back cover.

TRU-Balance 3 Heavy Duty, Power Tilt\$7,995 Part: PTOINDV3643 HCPCS: E1002

50° Center of Gravity (CG) power tilt seating system.

TRU-Balance 3 Heavy Duty, Power Recline\$8,595 Part: PTOINDV3645 HCPCS: E1004 175° of power recline.

TRU-Balance 3 Heavy Duty, Power Tilt & Recline \$12,895 Part: PTOINDV3644 HCPCS: E1007

50° CG power tilt with 175° of power recline. Full drive lockout at 20°.

10" Power Lift - iLevel System

Optional. Select one option below.

TRU-Balance 3 Heavy Duty, 10", Power Lift......\$2,495 with iLevel®

Part: PTOINDV3797

400 lb weight capacity. 24"W x 24"D maximum seat size.

STABILITY TECHNOLOGY



TRU-BALANCE® 3 SEATING CONTINUED

Seat Dimensions

REQUIRED with seat selection. Select width and depth package and enter desired set width and depth in that available package range, available in 1" increments. Configurations disallowed or not shown may be available through special order. Maximum non-lift seat size is 32"W x 25"D. Maximum lift seat size is 24"Wx25"D. Lift seat depth of 25" D is attainted by using the 20"-24" Depth Package.

Seat Width				
20"-24" Width Package	24"-28" Width Package	28"-32" Wi	dth Package	
Set Width at: (Fro	m 20" to 32", Max Lift Seat Width	ı = 24")		
Seat Depth				
16"-20" Depth Package Minimum Seat Depth is 20"	20"-24" Depth Package	Not availabl	epth Package e with Power Lift. at Depth is 25"	
Set Depth at: (Fro	om 20" to 25")			
Seat to Floor Height				
REQUIRED. Select a seat to floor	height compatible with the seat func	tions previously s	elected.	
Static Seat Only or Red	cline Only			
16.5" Seat to Floor	17.5" Seat to Floor	18.5" Seat	to Floor	
Tilt Only, Tilt and Reclin	ne, or Any Power Lift Con	figuration		
18.5" Seat to Floor	19.5" Seat to Floor	20.5" Seat	to Floor	
Back Selection				
REQUIRED. Match choice in this	section with the options in the back o	ushion configura	tion section.	
Static Back	Standard	Back Cane	Option, Omit Back Par	n/ Cushion(-\$125)
Select a back cushion configura	tion in the subsequent section.		ly with Static Back and Po type and the back cane h	wer Tilt (1 actuator) selections. eight below.
Back Cane				
Select when Back Cane Option, C	mit Back Pan/ Cushion is selected al	bove.		
Angle Adjustable	Standard	1" Endo		\$35
Flip Forward	\$25	2" Endo		\$35
Back Cane Height				
Select when Back Cane Option, C	Omit Back Pan/ Cushion is selected al	bove.		
16" 17'	' 20"	21"	24"	25"
Back Cushion Config	uration			

REQUIRED except when back cane option selected. Select a configuration type and applicable dimensions. See the Sport, Q-Back, and TRU-Comfort back availability chart for stock order back size ranges. Other size backs may be available with Special Order and extended lead tim

to commerciation availability chart for clock or dor back cize ranges. Ct.	ior oizo baono may bo avanabio mini opoolar oraor ana exteriada load
me.	
Sport Back	Omit Back Pan/CushionNo Charge
Complete following width package and size.	Select a following width package.

TRU-Comfort 4-way Stretch, 20" Width or less........ \$595 Complete following width package and size. HCPCS: E2620

TRU-Comfort 4-way Stretch, 22" Width or greater \$695 Complete following width package and size. HCPCS: E2621

Omit Back Pan/Cushion	No Charge
Select a following width package.	

Aftermarket Back Interface\$200

Enter the preset back width below. Overall seat depth may need to be adjusted to accommodate certain backs. May interfere with gel/waterfall armpads and arm through. Does not include brackets to mount aftermarket backs. A Special Order is required on back widths less than 16".

TRU-BALANCE	E® 3 SEATING	CONTINUED					
Back Cushion W	idth						≂
Available with +/-4" of s		chart for	Tilt or Static Back Wid	th	Recline Ba	ack Width	/
available back width.	seat width. Neierence (18" 1	9" 20" 21" 22" 24" 26" 28	3" 30" 32" 18" 19			<u>2"</u>
Match Seat Width S	Selections	17" C T C	T S T S S T S T S S S T S T S S S				
16"W-20"W Packag	ge	e 18. 81. 8 15. 18. 81. 8 11. 11. 11. 11. 11. 11. 11. 11. 11. 11.	TST S STSTSTS		ST S ST	S S S S S	- S
20"W-24"W Packag	ge	工 <u>20" S T S</u>	TST S STSTSTST	T S S STS	r st s st	S S S S	S S
24"W-28"W Packag	ge	eg 22" S T S	TST S STST S S	S S STS	r s t s s t	ST ST ST S S	<u>S</u> S
28"W-32"W Packag	ge	رة <u>24" S T</u>	S ST S S S S	S S STS	r s t s s t	ST ST ST S S	S
Set Width at:		Š <u>26" - </u>		· STS	ST S ST	ST S S S S	S S
Back Cushion Ov	 verall Height	<u>27" - </u> 28" -	- - - - - - - - - -	<u> </u>		S S S S S S	
Static Seat and Power	Tilt available height ran		S Sport Back	STSport or TI	RU-Comfort	: Back	
25"H. Odd heights incl include 3" gap betweer			Sport and TRU-Cor	nfort Back Av	ailability C	hart	
cushion.							_
Power Recline available back availability chart fo		l. Odd heights include 6 ranges.	" gap and even heights	include 7" gap.	See the Spo	rt and TRU-Com	for
Set Overall Height	t at:						
Aftermarket Bac	k Interface Pre	set Width					
Set Interface Wid	th at: (Rar	nge 16"-24" Wide)					
TRU-Balance® 3	3 Back Shroud						
		TRU-Balance® 3 seating Reference colors show		e in matching sl	roud colors.	The back shrou	d i
Back in Black	Electric Blue	Pretty in Pink	Lime Light	Silver Bu	llet	Orange Crush	1
Red Corvette	White Satin	Deep Purple	Grey Street	Midnight	Blue	Yellow Blaze	
Additional TRU	-Balance® 3 Ba	ack Options					
Optional.							
Adds lateral wing to 9	ral Wing, pair Sport Backs. Standard w er tilt backs 16"-17"H w	ith TRU-Comfort Backs.	Privacy Flap, 9.7 Standard on recline			\$	35
	ole on power recline bac		Privacy Flap, 12. Standard on recline			\$	3!
	eany Back order form		Standard on rectine	. scatting systems	•		
	uny back order form						
ARMRESTS	legized type of armyout	below. Please read note	a to anough coefing com	anatibility Da ay	uro to olog og	loot on ormunot	
and armpad type.	lesired type of armrest	pelow. Please read flote:	s to ensure seating con	ipatibility. Be St	ire to also se	iect an armrest s	šΙΖ
TRU-Balance® :							
Choose a left and right and right backages are allowed. N		t and set height and opti Cane Option.	onal downpost if desire	ed. Different Lef	t (L) and Righ	ıt (R) armrest hei	gŀ
·	Flip-Back, 8"-12"H	•	TRU-Balance	3 Flip-Back, 12	2"-16"H	Standa	aro
Set I FFT height	tat. Set	· RIGHT height at					

ARMRESTS CONTINUED

Heavy Duty, Removable Armrests

Select a type of HD removable armrests and the set height. Only one height package is selectable as a normal configuration.

8"-12"H, Single Post, Height Adjustable,\$75 ea. Removable, Heavy Duty (Sold as pair) HCPCS: E0973 10"-14"H, Single Post, Height Adjustable,\$75 ea. Removable, Heavy Duty (Sold as pair) HCPCS: E0973

Set LEFT height at:_____ Set RIGHT height at:____

ARMREST SIZE

REQUIRED. Select a Left (L) and Right (R) armrest size. This also affects the armpad selection below.

14" Full Length

10" Desk Length

ARMPADS

REQUIRED. Select to omit an armpad selection or select a left and right armpad length and a type of left and right armpad. Please note that waterfall and gel armpads may cause interference with the seat back.

Foam Armpads

Select a left and right standard type armpad (mix or match) OR choose the gel armpads that follow.

Straight, ArmpadStandard Waterfall, Armpad...... No Charge L R

Falcon Gel Armpads

Sold only in pairs. Select an armpad set below. Armpads are 3" wide. The mounting plate allows the armpad to be offset from the armrest tube.

Falcon Gel Left and Right Armpad: Full Length\$92.50 ea Desk Length\$70.00 ea

For use with TB3 standard armrests.

Falcon Gel Left and Right Armpad with Mounting Plate:

For use with 2-Post, Heavy Duty Removable, or Pediatric Armrests.

JOYSTICK BRACKET RECEIVER

Standard Fixed Receiver Standard Stealth Height Adjustable Receiver......\$200 Tube Arm Part: ST-ARM250C-Q HCPCS: K0108 Track Arm Part: ST-ARM250T-Q HCPCS: K0108





HEADRESTS

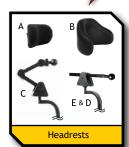
Optional. Select a headrest pad and bracket.

Headrest Pads

Stealth 8" Comfort Plus\$142 Pediatric Comfort Plus (6"Wx4.5"H)\$142 Part: POS148484 HCPCS: E0955 Part: SETHEAD1069 HCPCS: E0955 Stealth 10" Comfort Plus (A)\$142 Stealth Small Contoured (9.75"Wx3"H).......\$60 Part: SETHEAD1052 Part: SETHEAD1057 HCPCS: E0955 HCPCS: E0955 Stealth 14" Comfort Plus......\$142 Stealth Large Contoured (11"Wx6"H) (B) \$75 Part: INDPART2327 HCPCS: E0955 Part: SETHEAD1053 HCPCS: E0955



Stealth's Worlds Best Removable......\$210 Headrest Bracket (C) Part: FRMASMB15999 HCPCS: E1028 Stealth Removable Headrest Bracket (D) \$150 Part: HDWASMB1084 HCPCS: E1028



LAP BELTS

REQUIRED. Select a lap belt below.

Standard Lap Belts

38" Lap Belt 50" Lap Belt 60" Lap Belt 70" Lap Belt 80" Lap Belt 90" Lap Belt No Lap Belt

Optional Lap Belts

i-Fit 60" Single Pull, Push Button,\$86	i-Fit 60" Single Pull, Push Button,\$86
Medium (7.5") Padded, 1.5" Belt	Extra Large Padded (11.5"), 2" Belt
i-Fit 60" Single Pull, Push Button,\$86	60" Sure-Lok Lap Belt (Non-retractable)

Large Padded (9.5"), 2" Belt Required with ICO 7176-19 Compliant Transit Option.

MANUFACTURER INSTALLED ACCESSORIES

Optional.

Push Handles (pair)\$175
No charge with Power Tilt or Power Recline systems. Not
available with oxygen holder, back cane option, or vent
tray. Required with attendant manual recline.

Accessory Bar\$100

Standard with the SCIM module, Trilogy vent tray, and oxygen holder. May be added to mount additional accessory to back of unit. Not available with back cane option.

Trilogy Vent Tray	\$400
Part: ACC136791	HCPCS: E1029
Compact Vent Tray	\$1,395
Part: ACC133889	HCPCS: É1029





POWER LEGREST CONTROL

Optional. Specific power legrest options are selected later in this form. Select the control type here, if power legrests are desired, to assist the selection of the power positioning electronics.

Independent Legrests (Requires 2 actuator controls)

Articulating Foot Platform (Requires One Actuator Contol)

Combined Legrests (Requires 1 actuator control)

POWER POSITIONING ELECTRONICS

REQUIRED, except with Static Seat without power options. Select the desired control type for the seating system. Please note the available actuator controls. The 4-way toggle and 4 function push button are mounted on the same side as the joystick.

Power Tilt Only through Toggle

Left Side Toggle

Right Side Toggle

NE+ 6-Key Controls

Single Actuator Control Through\$1,895
NE+ 6-Key Joystick

HCPCS: E2310

Two Actuator Control Through\$2,895
NE+ 6-Key Joystick

HCPCS: E2311



Q-Logic 3 Controls

Single Actuator Through Q-Logic 2\$1,895
Controller and Interface (AM1) HCPCS: E2310
Multiple Actuator Through Q-Logic 2\$2,895
Controller and Interface (AAM) HCPCS: E2311

Multiple Actuator Through 4-Way Toggle,\$2,895 Q-Logic 2 Controller and Interface (AAM)

Bracket mounts to outside of the armpad. HCPCS: E2311

Multiple Actuators Through 4-Way Button Toggle,\$2,895 Q-Logic 2 Controller and Interface (AAM)

Bracket mounts to outside of the armpad.

HCPCS: E2311

Single Actuator Control Through 4 Function\$2,895

Push Button and Q-Logic 2 Controller and Interface (AAM)

Only available with TB3 armrests. HCPCS: E2310

Multiple Actuator Control Through 4 Function......\$2,895
Push Button and Q-Logic 2 Controller and Interface (AAM)
Only available with TB3 armrests.

HCPCS: E2311

Attendant Control

Optional. Attendant control will be no charge when ordered with Power Tilt and Recline System.

Seat Mounted, LED Light Package

Optional. Available only with NE+ 8 Key Joystick or Q-Logic 2 Ex Joystick for LED Lights.

Seat Mounted, LED Light Package......\$995



LEGRESTS

Optional. All efforts will be made to accommodate legrest length selection, but minor changes may need to be made to meet shipping guidelines. Some adjustments may be needed upon receipt of the unit. Reference the section's compatibility matrix for legrest interference.

Heavy Duty, 70°, Drop-In, Swing-Away Legrests

Select a configuration, a legrest upper, a legrest e the appropriate boxes.	xtension, and type of	footplate. Left (L) and right	(R) configurations a	are selected by checking
Configuration Verification				
Left and Right Legrests will match	Left and Right Le	grests will not match	One Legrest (Le	ft or Right as Marked)
Heavy Duty, 70°, Swing-Away Leg	grest Upper			
Heavy Duty, 70° Drop-In,	No Charge			
Lower Extension				
L R 12"-14.5" Length L R	"-18" Length			
Set Length at:				
Angle Adjustable Footplates with	Heel Loops			
6"Wx8"D	\$75 ea. HCPCS: K0040	8"Wx11"D	•••••	\$ 75 ea. HCPCS: K0040
6"Wx11"D	\$ 75 ea. HCPCS: K0040	May cause interfere	ence on seat widths le	ess than 20".
May cause interference on seat widths less th	nan 18".			
Accessories				
Wheel Bumpers (pair)	\$25			
Heavy Duty Elevating Legrests				
Select a configuration, a legrest upper, a legrest e the appropriate boxes.	xtension, and type of	footplate. Left (L) and right	(R) configurations a	are selected by checking
Configuration Verification				
Left and Right Legrests will match	Left and Right Le	grests will not match	One Legrest (Le	ft or Right as Marked)
Elevating Legrest		_		
Elevating Legrest Assembly L R Select lower extension and footplates	\$162.50 ea. HCPCS: E0990			
Lower Extension				
	4.5" Length gle adjustable only	14"-17" Length L R For reinforced only		4.5"-18" Length or angle adjustable only
Set Length at:				
Reinforced Cast Footplate(s)				
7.25"Wx6"D Reinforced Footplate	Standard	L R May cause interfere		Standard
Angle Adjustable Footplate(s)				
Angle Adjustable with Heel Loops L R (Select footplate size below)				
Angle Adjustable Size				
¹ The 6"x11" footplates may cause interference wi less than 20".	th seat widths less th	an 18". ² The 8"x11" footpla	tes may cause inter	ference with seat widths
4"Wx6"D	5"Wx8"D	6"Wx8"D1	6"Wx11"D ¹	8"Wx11"D ²
Accessories				
Heel Loops (pair)	\$38 HCPCS: E0951	- "-	,	\$25 ons (pair) \$125

LEGRESTS CONTINUED

Center Mount Foot Platforms If power articulating foot platform is selected, be sure power legrest control has been selected in previous section. Power Articulating Foot Platform \$2,995 Please verify the appropriate billing code to be used for this item with all third-party payors. Foot Platform **Center Mount Lower Extension** 10"-16" Extension 13"-19" Extension **Power Articulating** Set Length at:___ Foot Platform Center Mount Footplates 5"x6" Footplates 5"x8" Footplates 5"x11" Footplates **Center Mount Calf Support** Optional. Calf pads are standard with a power articulating foot platform. Select calf pads covers for additional charge. Calf pad and panel covers include 1/2" of soft visco foam. Small Calf Pad (pair) 6"Wx6"H...... \$150 Small Calf Panel 18"Wx8"H\$150 Large Calf Pad (pair) 8" taper to 6"Wx8"H \$150 Large Calf Panel 24"Wx8"H......\$200 Only available on widths of 20" or greater. Modular Footplate Extension Components Optional. Assembly required. May require seating configuration adjustments to avoid front caster interference. Width Extension, 8"D and 11"D Footplates\$50 Only available with 6"D footplates and 8"D footplate extension. 2" Bell-Shaped Length Extension\$50 Not compatible with width extensions. Can be used with 6" outside edge with 11" footplates. Available with 8"D and 11"D footplates and 11"D footplate extension. Additional Accessories Reversed Dartex Calf Pad or Panel Cover (pair) \$120 Wheel Bumpers (pair)\$25 **CUSHION OUICK PICK** Optional. General size selections are shown below. Refer to the specific cushion order form for detailed pricing, sizes, codes, weight capacity, and part numbers. Check the non-matching box and attached a cushion order form for a size other than the previously selected seat width and depth, or for a cushion not shown here. Match seat selection width and depth Non-matching cushion size, see cushion order form or cushion part number: **Cushion Selection** See cushion order form for detailed sizing and pricing. Simplicity Cushion......\$98 Spectrum® Gel Cushion.....\$480-\$580 HCPCS: E2601 HCPCS: E2607-E2608 General use. (Max 350 lbs) Positioning. (Max 350 lbs) Solution® Cushion......\$380-\$430 Spectrum® Foam Cushion\$480-\$530 Skin protection and positioning. (Max 350 lbs) HCPCS: E2607-E2608 Skin protection and positioning. (Max 650 lbs) HCPCS: E2605-E2606 TRU-Comfort 2 4-Way Stretch Cushion\$380-\$480 Solution® 1 Cushion......\$380-\$430 Skin protection. (Max 350 lbs) HCPCS: E2603-E2604 Skin protection. (Max 450 lbs) HCPCS: E2607-E2608 TRU-Comfort Sport Seat Cover Available as an additional cover option for TRU-Comfort seat cushions. Only available in sizes below. 16"Wx16"D......\$100 20"Wx20"D......\$100

18"Wx18"D\$100

PROVIDER INSTALLED ACCESSORIES

Optional. Multiple accessories can be mounted along the various tracks but some interference may occur.

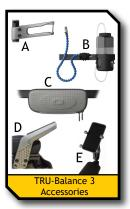
TRU-Balance 3 Cup Holder	. No Charge
For use with TRU-Balance 3 (track style) ar	mrests.
Cup Holder (Tube-style Armrest)	. No Charge

TRU-Balance 3 Backpack Holder (Pair) (A) \$25
Not available with back cane option.

TRU-Balance 3 Hydration Sys	tem (B)\$175
TRU-Balance 3 Glove Box (C)	\$100
TRU-Balance 3 Transfer Bar,	\$175
Quick Release (Pair) (D)	HCPCS: E0705

Quick Release (Pair) (D)	HCPCS: E0705
TRU-Balance 3 Front Mounted	\$50
Cell Phone Holder (E)	

Large, Black, Weather Cover\$1	58
TRU-Balance 3 Reflector Kit\$	25
TRU-Balance 3 Personal Item Hook\$ Not available with back cane option.	25
TRU-Balance 3 Rear View Mirror\$	25
TRU-Balance 3 Oxygen Holder\$1 HCPCS: E22	
TRU-Balance 3 Tablet Holder\$3	75
TRU-Balance 3 Clothing Guard (Pair)\$1	75



BATTERIES

REQUIRED. Select a type of battery below, or to omit the batteries. The powerchair requires 2 batteries.

Group 24, 70 Amp Gel Cell, UPG Battery......\$352 ea. Part: BATGEL1004 HCPCS: E2363

Group 24, 70 Amp Gel Cell, MK Battery\$352 ea. Part: BATGEL1009 HCPCS: E2363

No batteries. Provider will assume responsibility of batteries.

Battery Installation

Please choose if batteries will be installed, if selected above.

Install Batteries No Charge

Do NOT Install Batteries...... No Charge

BRANCH PATCHES

Optional

Air Force Patch\$20	M
Arm Patch\$20	N
Coast Guard Patch\$20	P

 Marines Patch
 \$20

 Navy Patch
 \$20

 Purple Heart Patch
 \$20













MANUFACTURER INSTALLED POSITIONING COMPONENTS

Optional. More options are available on the Positioning Components Order Form.

Stealth Thoracic Laterals

Swing-away laterals may interfere with TB3 and 2-post, flip up armrests. These laterals are not available with the back cane option.

<u>Bracket</u>

Swing-away, Rail Mounts, pair (TWBSTL).....\$450
Part: INDPART2896 HCPCS: E1028



Pads

Curved Pads, 3"x5", pair (TWBL-3X5)......\$200
Part: INDPART2663 HCPCS: E0956

Curved Pads, 4"x6", pair (TWBL-4X6)......\$200
Part: INDPART2664
HCPCS: E0956

Installation

Install Laterals

Do Not Install

MANUFACTURER INSTALLED POSITIONING COMPONENTS CONTINUED

Stealth Pelvic/Thigh Guides Pelvic/thigh guides may interfere with the joystic	ck receiver block and do	wn posts. Please provide quantity next to checl	k box.
Bracket			
Flip Down Bracket (TWBTLADD-HW)	\$225 ea. HCPCS: E1028	Removable Bracket (LP430)	
Flip Down with LEFT Full Surface Contact Feature (TWBADD-L & LPHW407) Part: POS140428	### \$225 ea. HCPCS: E1028	Removable Bracket with 1" Offset QTY (LP430 & LHW-121) Part: INDPART2854	\$325 ea. HCPCS: E1028
Flip Down with RIGHT Full Surface Contac Feature (TWBADD-R & LPHW407) Part: POS140429	ct \$225 ea. HCPCS: E1028		
Adapter			
2" Height Adapter Plate (LHW-122) Part: INDPART2821 Height adapter is needed with TRU-Comfort se	HCPCS: K0108	2 1/4" Adapter Plate (LHW-129)	HCPCS: K0108
able with the flip down bracket.			
Short Pad, 4"x4" (TWBADD-4X4)	\$ 50 ea. HCPCS: E0956	Long Pad, 4"x12" (TWBADD-4X12)	\$ 50 ea. HCPCS: E0956
Medium Pad, 4"x8" (TWBADD-4X8) QTY Part: INDPART2802	\$ 50 ea. HCPCS: E0956	2.,	
Installation			
Install on Left	Install on Right	Do Not Install	
		ENTS	
Optional. More options are available on the Positi			
Optional. More options are available on the Posit	tioning Components Ord		"H\$475 HCPCS: K0108
Optional. More options are available on the Position Stealth Foot Boxes Stealth Small Foot Boxes, 5"Wx8"Dx7"H (SPLE107) (pair)	\$475 HCPCS: K0108	Stealth Large Foot Boxes, 7"Wx12"Dx11' (SPLE109) (pair)	
Optional. More options are available on the Position Stealth Foot Boxes Stealth Small Foot Boxes, 5"Wx8"Dx7"H (SPLE107) (pair) Part: INDPART2786 Stealth Medium Foot Boxes, 6"Wx10"Dx9" (SPLE108) (pair)	### ##################################	Stealth Large Foot Boxes, 7"Wx12"Dx11' (SPLE109) (pair)	
Stealth Foot Boxes Stealth Small Foot Boxes, 5"Wx8"Dx7"H (SPLE107) (pair) Part: INDPART2786 Stealth Medium Foot Boxes, 6"Wx10"Dx9" (SPLE108) (pair) Part: INDPART2787 Stealth Padded Shoe Holder Stealth Small Padded Shoe Holder 3.75"W (SPLE111) (pair)	### ##################################	Stealth Large Foot Boxes, 7"Wx12"Dx11" (SPLE109) (pair) Part: INDPART2788 Stealth X-Large Padded Shoe Holder, 5"" (SPLE114) (pair)	HCPCS: K0108
Stealth Foot Boxes Stealth Small Foot Boxes, 5"Wx8"Dx7"H (SPLE107) (pair) Part: INDPART2786 Stealth Medium Foot Boxes, 6"Wx10"Dx9" (SPLE108) (pair) Part: INDPART2787 Stealth Padded Shoe Holder Stealth Small Padded Shoe Holder 3.75"W (SPLE111) (pair) Part: INDPART2783	### ##################################	Stealth Large Foot Boxes, 7"Wx12"Dx11" (SPLE109) (pair) Part: INDPART2788 Stealth X-Large Padded Shoe Holder, 5"	HCPCS: K0108
Stealth Foot Boxes Stealth Small Foot Boxes, 5"Wx8"Dx7"H (SPLE107) (pair) Part: INDPART2786 Stealth Medium Foot Boxes, 6"Wx10"Dx9" (SPLE108) (pair) Part: INDPART2787 Stealth Padded Shoe Holder Stealth Small Padded Shoe Holder 3.75"W (SPLE111) (pair)	### ##################################	Stealth Large Foot Boxes, 7"Wx12"Dx11" (SPLE109) (pair) Part: INDPART2788 Stealth X-Large Padded Shoe Holder, 5"" (SPLE114) (pair)	HCPCS: K0108
Stealth Foot Boxes Stealth Small Foot Boxes, 5"Wx8"Dx7"H (SPLE107) (pair) Part: INDPART2786 Stealth Medium Foot Boxes, 6"Wx10"Dx9" (SPLE108) (pair) Part: INDPART2787 Stealth Padded Shoe Holder Stealth Small Padded Shoe Holder 3.75"W (SPLE111) (pair) Part: INDPART2783 Stealth Medium Padded Shoe Holder, 4"W (SPLE112) (pair) Part: INDPART2784	### ##################################	Stealth Large Foot Boxes, 7"Wx12"Dx11" (SPLE109) (pair) Part: INDPART2788 Stealth X-Large Padded Shoe Holder, 5"" (SPLE114) (pair)	HCPCS: K0108
Stealth Foot Boxes Stealth Small Foot Boxes, 5"Wx8"Dx7"H (SPLE107) (pair) Part: INDPART2786 Stealth Medium Foot Boxes, 6"Wx10"Dx9" (SPLE108) (pair) Part: INDPART2787 Stealth Padded Shoe Holder Stealth Small Padded Shoe Holder 3.75"W (SPLE111) (pair) Part: INDPART2783 Stealth Medium Padded Shoe Holder, 4"W (SPLE112) (pair) Part: INDPART2784 Stealth Elbow Support	### ##################################	Stealth Large Foot Boxes, 7"Wx12"Dx11" (SPLE109) (pair) Part: INDPART2788 Stealth X-Large Padded Shoe Holder, 5" (SPLE114) (pair) Part: INDPART2785	HCPCS: K0108 Wx10.75"D\$266 HCPCS: K0108
Stealth Foot Boxes Stealth Small Foot Boxes, 5"Wx8"Dx7"H (SPLE107) (pair) Part: INDPART2786 Stealth Medium Foot Boxes, 6"Wx10"Dx9" (SPLE108) (pair) Part: INDPART2787 Stealth Padded Shoe Holder Stealth Small Padded Shoe Holder 3.75"W (SPLE111) (pair) Part: INDPART2783 Stealth Medium Padded Shoe Holder, 4"W (SPLE112) (pair) Part: INDPART2784	### ##################################	Stealth Large Foot Boxes, 7"Wx12"Dx11" (SPLE109) (pair) Part: INDPART2788 Stealth X-Large Padded Shoe Holder, 5"" (SPLE114) (pair)	HCPCS: K0108 Wx10.75"D\$266 HCPCS: K0108
Stealth Foot Boxes Stealth Foot Boxes Stealth Small Foot Boxes, 5"Wx8"Dx7"H (SPLE107) (pair) Part: INDPART2786 Stealth Medium Foot Boxes, 6"Wx10"Dx9" (SPLE108) (pair) Part: INDPART2787 Stealth Padded Shoe Holder Stealth Small Padded Shoe Holder 3.75"W (SPLE111) (pair) Part: INDPART2783 Stealth Medium Padded Shoe Holder, 4"W (SPLE112) (pair) Part: INDPART2784 Stealth Elbow Support Left,Swing-Away, Elbow Support Brack OTY Tube Style Arms (ARMS-ES-L)	### ##################################	Stealth Large Foot Boxes, 7"Wx12"Dx11" (SPLE109) (pair) Part: INDPART2788 Stealth X-Large Padded Shoe Holder, 5"" (SPLE114) (pair) Part: INDPART2785 Right, Swing-Away, Elbow Support Br	HCPCS: K0108 Wx10.75"D\$266 HCPCS: K0108 racket\$175 ea. HCPCS: E1028\$175 ea.
Stealth Foot Boxes Stealth Small Foot Boxes, 5"Wx8"Dx7"H (SPLE107) (pair) Part: INDPART2786 Stealth Medium Foot Boxes, 6"Wx10"Dx9" (SPLE108) (pair) Part: INDPART2787 Stealth Padded Shoe Holder Stealth Small Padded Shoe Holder Stealth Small Padded Shoe Holder Stealth Medium Padded Shoe Holder, 4"W (SPLE111) (pair) Part: INDPART2783 Stealth Medium Padded Shoe Holder, 4"W (SPLE112) (pair) Part: INDPART2784 Stealth Elbow Support Left, Swing-Away, Elbow Support Brack QTY Tube Style Arms (ARMS-ES-L) Part: POS124064 Left, Fixed Elbow Support Bracket TRU-Balance 3 Arms (ARMS-ESFTB3-L)	### ##################################	Stealth Large Foot Boxes, 7"Wx12"Dx11" (SPLE109) (pair) Part: INDPART2788 Stealth X-Large Padded Shoe Holder, 5" (SPLE114) (pair) Part: INDPART2785 Right, Swing-Away, Elbow Support Bracket Argust Pos124066 Right, Fixed Elbow Support Bracket Argust TRU-Balance 3 Arms (ARMS-ESFTB3-1)	HCPCS: K0108 Wx10.75"D\$266 HCPCS: K0108 racket\$175 ea. HCPCS: E1028\$175 ea.

NON-INSTALLED POSITIONING COMPONENTS CONTINUED

ynamic Chest Straps

Upper Classic, Medium (IFPS1103)	\$142	Upper Contour, Large (IFPS2104) .	\$142
Part: ST-IFPS1103-Q	HCPCS: E0960	Part: ST-IFPS2104-Q	HCPCS: E0960
Upper Classic, Large (IFPS1104)	-	Chest Strap, Medium with Belt An	,
Part: ST-IFPS1104-Q	HCPCS: E0960	Part: ST-IFCS4113-Q	HCPCS: E0960
Upper Contour, Medium (IFPS2103)	\$142	Chest Strap, Large with Belt Anch	or (IFCS4114)\$90
Part: ST-IFPS2103-Q	HCPCS: E0960	Part: ST-IFCS4114-Q	HCPCS: E0960

Stealth Swing Away Headrest Mounts

These Swing-Away headrest mounts are only available with the Stealth Comfort Series Headrests.

Facial Lateral, 4.5"x2" Pad, Right Side,\$325 for comfort Series (CPS9-R-HW & 900-Q) Part: INDPART2647

Facial Lateral, 4.5"x2" Pads, Left and Right Side \$425 for comfort Series (CPS9-B-HW & 900-Q) Part: INDPART2649

Facial Lateral, 4.5"x2" Pad, Left Side\$325 for comfort Series (CPS9-L-HW & 900-Q)

Part: INDPART2648

Other Accessories

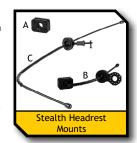
Part: ST-F8675-13-Q

Egg Switch Mount (ESM) (A) \$50 ea. OTY Part: INDPART2815 Figure 8 Bracket with 13" Rod and...... \$250 Egg Switch Mount (B)

Facial Pad, 6"x2" (920-Q)\$50 Part: ST-920-Q HCPCS: K0108

Swing-Away Joystick Mount, 18" Rod (C) \$250 Part: ST-SUS18-Q

Allows mounting of facial pads and attaches to the head-



SPECIALTY CONTROLS

Optional. Select a type of specialty controls below or to refer to the specialty controls order form.

Enhanced Display

Select a color option below. Includes enhanced display, flexible gooseneck and mounting bracket. Features: 3.5" LCD display; up to 5 profiles to control drive, seat, and auxiliary functions; Bluetooth connectivity for mobile devices and mouse emulation; integrated single switch scanner; IR controls.

Q-Logic 2 Enhanced Display Shroud

REQUIRED with Q-Logic 2 Enhanced Display selection above. Reference colors shown on page 2.

Match Joystick Shroud to Base Color.......\$50 Black, Soft Touch Standard Part: See color below. Non-matching Joystick Shroud\$50



Select color below

Red Corvette White Satin Lime Light Midnight Blue **Electric Blue** Pretty in Pink **Grey Street Orange Crush** Yellow Blaze Back in Black Deep Purple Silver Bullet

SPECIALTY CONTROLS CONTINUED

Head Array

Features 3 embedded proximity sensors for drive control and an egg switch for mode change.



Other

Multiplier Harness \$221.21 QTY Part: DWR1111H053
Red Egg Switch (ESRED) \$77
Blue Egg Switch (ESBLU)
Black Egg Switch (ESBLK)
Green Egg Switch (ESGRN)\$77 QTY Part: SWTMCRO1078

Yellow Egg Switch (ESYEL) \$\frac{1080}{QTY} Part: SWTMCRO1080	77
SCIM Module Kit\$5	75
Allows use of joystick display for specialty devices. Av	

Allows use of joystick display for specialty devices. Available with Q-Logic 2 EX Joystick selection above. Includes the TRU-Balance® 3 accessory bar. Up to 5 profiles to control drive, seat, and auxiliary functions, excluding sipnpuff and single switch functions. A switch is required to operate the input device attached to the SCIM module.



REFERENCE ORDER FORMS

Optional. Select below to note that additional order forms will accompany this order form. This is also be a link in interactive forms.

Alternative Controls & Electronics Order Form

Positioning Components Order Form

Quantum® Rehab

401 York Ave., Duryea, PA 18642

Phone: 866-800-2002 | Fax: 866-707-3422 | Email: quantumorders@pridemobility.com

©2016 Quantum Rehab - A Pride Mobility Products Corporation company. All rights reserved.





youtube.com/user/QuantumRehab